

# ADCA Ball float steam trap Type: 1032E Series: FLT ductile iron pressure difference 10 bar internal thread

ADCA float steam traps are universally applicable in all steam systems. The float mechanism guarantees a direct discharge of condensate at steam temperature. There is no stalling or subcooling in front of the steam trap, enabling a maximum heat transfer to take place in your heat exchanger. Due to the integrated bi-metal vent, the ADCA float steam traps will quickly discharge the air and other non-condensable gases during the start-up, which significantly reduces the start-up time. Due to the modulating action of the float, the ADCA float steam traps are insensitive to sudden changes in capacity or pressure. Another considerable advantage is that you can adjust the flow direction yourself; both from left to right and vice versa, as to vertical.



### **Characteristics**

Series: FLT Type: 1032E

Connection: Internal thread
Standard connection: ISO 7/1 Rp
Maximum pressure difference: 10 bar
PMA - maximum allowable pressure: 16 bar
TMA - maximum allowable temperature: 250 °C
PMO - maximum operating pressure: 14 bar
TMO - maximum operating temperature: 250 °C

Housing material: Steel

Material bonnet: Ductile cast iron

Seat material: Stainless steel 303 (1.4305)

With automatic de-aerator: Yes

With built-in filter: No

Approvals: PED 2014/68/EU fluid group 2

#### **Application**

- Universally applicable for directly discharging of large quantities of condensate in among others:
   Heat exchangers.
- Air heaters.
- Counter current devices.

#### **Technical Information**

CE marking - Group 2 (PED - European Directive):
 Category SEP

#### **Options**

- Steam Lock Release (SLR).
- Vent valve (HVV).
- Drain valve (BDV).
- Anti Freezing Unit (AFZ).
- Float lever (FLL).

E-mail: stoom@eriks.nl

• Vacuum breaker (VB21M).

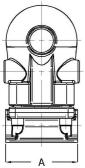


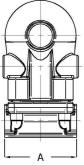
Disclaimer: The content of this document has been composed with the utmost care. However, it is possible that certain information changes over time, becomes inaccurate or incomplete. ERIKS does not guarantee that the information provided on this document is up to date, accurate and complete; the information provided is not intended to be advice. ERIKS shall never be liable for damage resulting from the use of the information provided.



PR1579278046723177\_EN\_20.05.2024

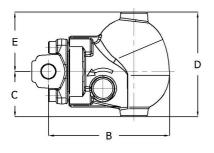
# Steam Traps | Ball float steam traps





## Size table:

DN	Capacity	A	В	D	С	E	Weight
		mm	mm	mm	mm	mm	kg/s
1/2" (15)	SC	95	160	139	60	79	4.9
1" (25)	HC	120	212	189	73	116	8.9
1" (25)	SC	95	160	139	60	79	4.9
3/4" [20]	SC	95	160	139	60	79	4.8



Capacity table in kg/h									
Capacity type	Connection size	Pressure difference							
		0.5 bar	1 bar	1.5 bar	2 bar	4.5 bar	7 bar	10 bar	
SC	1/2" - 1"	235	330	400	440	630	694	705	
HC	1"	445	610	705	850	1285	1670	1820	

Connection size	Nominal inner diameter	Pressure rating	Capacity type	Material quality body	Material quality	Mounting direction	Flow direction	PED classification	Article
1/2" BSP	DN15	PN16	SC	1.0460	EN-JS1030	Vertical	downward	PED-SEP	14415280
1/2" BSP	DN15	PN16	SC	1.0460	EN-JS1030	Horizontal	$\text{left} \rightarrow \text{right}$	PED-SEP	14415281
1/2" BSP	DN15	PN16	SC	1.0460	EN-JS1030	Horizontal	$right \to left$	PED-SEP	14257553
1" BSP	DN25	PN16	HC	1.0460	EN-JS1030	Vertical	downward	PED-SEP	14415340
1" BSP	DN25	PN16	HC	1.0460	EN-JS1030	Horizontal	$left \to right$	PED-SEP	14415341
1" BSP	DN25	PN16	HC	1.0460	EN-JS1030	Horizontal	$right \to left$	PED-SEP	14257556
1" BSP	DN25	PN16	SC	1.0460	EN-JS1030	Vertical	downward	PED-SEP	14415284
1" BSP	DN25	PN16	SC	1.0460	EN-JS1030	Horizontal	$\text{left} \rightarrow \text{right}$	PED-SEP	14415285
1" BSP	DN25	PN16	SC	1.0460	EN-JS1030	Horizontal	$right \to left$	PED-SEP	14257555
3/4" BSP	DN20	PN16	SC	1.0460	EN-JS1030	Vertical	downward	PED-SEP	14415282
3/4" BSP	DN20	PN16	SC	1.0460	EN-JS1030	Horizontal	$left \to right$	PED-SEP	14415283
3/4" BSP	DN20	PN16	SC	1.0460	EN-JS1030	Horizontal	$right \to left$	PED-SEP	14257554

bage 5/2 PRIS79278046723177\_EN\_20.05.2024 Disclaimer: The content of this document has been composed with the utmost care. However, it is possible that certain information changes over time, becomes inaccurate or incomplete. ERIKS does not guarantee that the information provided on this document is up to date, accurate and complete; the information provided is not intended to be advice. ERIKS shall never be liable for damage resulting from the use of the information provided.

E-mail: stoom@eriks.nl